Bluetooth[®] 5.0 PIR Motion Sensor Compatible with Zhaga Book 20 Standard

HIR60

HIR60/R

Low bay

Mid bay with IP54

Product Description

HIR60 & HIR60/R are Bluetooth 5.0 SIG mesh PIR motion sensors, designed with Zhaga standard D4i (Book 20 connection) that enables lighting designers/manufactures to freely connect to Zhaga Book 20 standard LED Drivers via plug'n'play. It's embedded with Bluetooth module, PIR sensor and also a daylight sensor, and yet comes with a surprisingly super-mini size! With Bluetooth wireless mesh networking, it makes communication between luminaires much easier without time-consuming hardwiring, which is always a headache especially for old buildings – you do not need any extra wirings to upgrade old buildings with smart lighting! Meanwhile, simple device setup and commissioning can be done via **Koolmesh**[®]app.

App Features

- 💪 Quick setup mode & advanced setup mode
- Tri-level control
- Daylight harvest
- Circadian rhythm (Human centric lighting)
- E Floorplan feature to simplify project planning
- B Web app/platform for dedicated project management
- Koolmesh Pro iPad version for on-site configuration
- Grouping luminaires via mesh network
- Scenes
- 🛃 Detailed motion sensor settings
- Dusk/Dawn photocell (Twilight function)
- Schedule to run scenes based on time and date
- Stro timer (sunrise and sunset)
- Fraircase function (primary & secondary)
- Compatible with EnOcean BLE switches
- 🛅 Internet-of-Things (IoT) featured
- Device firmware update over-the-air (OTA)
- R Device social relations check
- E Bulk commissioning (copy and paste settings)
- Dynamic daylight harvest auto-adaptation
- Power-on status (memory against power loss)
- Offline commissioning
- P Different permission levels via authority management
- S Network sharing via QR code or keycode
- Remote control via gateway support HBGW01
- 🕒 Interoperability with Hytronik Bluetooth product portfolio
- Continuous development in progress..

HYTRONIK 🚯 🎟 CE 🕌 RED 🐇



HIR60/R

Hardware Features

- 5-in-1: Bluetooth 5.0 + Zhaga standard + D4i + PIR motion sensor + Daylight sensor
- \bigcirc Optional accessories for different mounting style
- Super compact mini size
- Plug'n'Play via Zhaga Book 20 connection standard
- 5 year warranty
- Coming soon...
 - C coming soon...



Fully support EnOcean self-powered switch module PTM215B (HBES01/W & HBES01/B)

Subject to change without notice.

Technical Specifications

Bluetooth Transceiver		PIR Sensor Properties (HIR60 & HIR60/R)		
Operation frequency	2.4 GHz - 2.483 GHz	Sensor principle	PIR detection	
Transmission power	4 dBm	Operation voltage	9.5~22.5VDC	
Range (Typical indoor)	10~30m	Input current	Approx. 30mA	
Protocol	Bluetooth® 5.0 SIG Mesh		HIR60	
			Max installation height: 3m	
Environment			Max detection range (Ø): 12m	
Operation temperature	Ta: -20°C ~ 50°C	Detection range *	HIR60/R Max installation height: 8m (for person)	
Storage temperature	-40°C ~ +70°C		Max installation height: 12m (for forklift	
Relative humidity	10~90%		Max detection range (Ø): 20m	
IP rating	IP20	Detection angle	360°	

* The detection range is heavily influenced by sensor placement (angle) and different walking paces. It may be reduced under certain conditions.

Optional Accessories



* Default: white housing, black version can be requested.

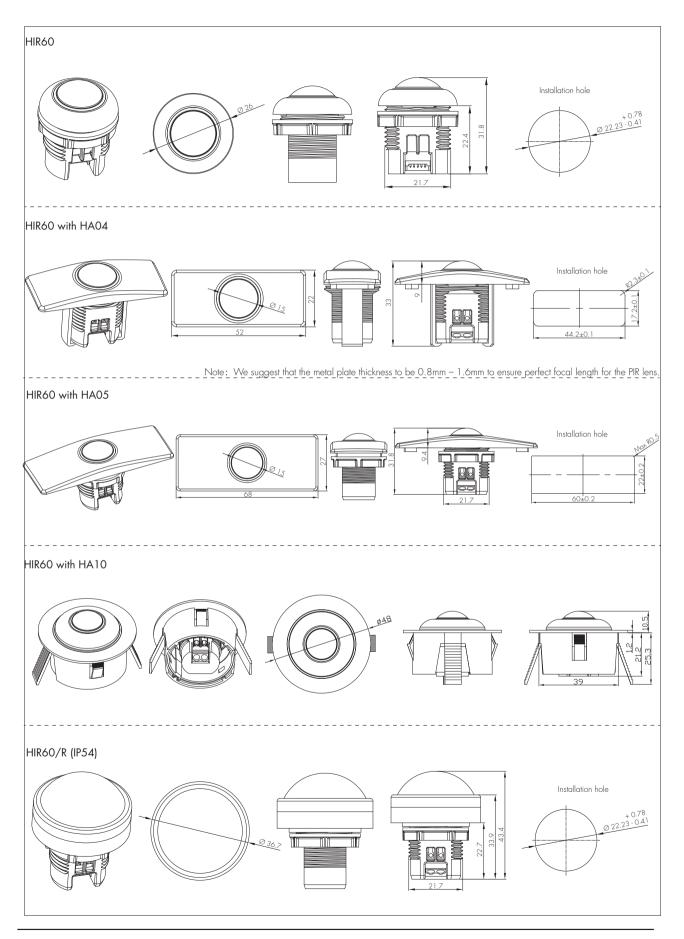
Demenstration of installation for transparent version







Mechanical Structure & Dimensions



Subject to change without notice.

Wire Preparation



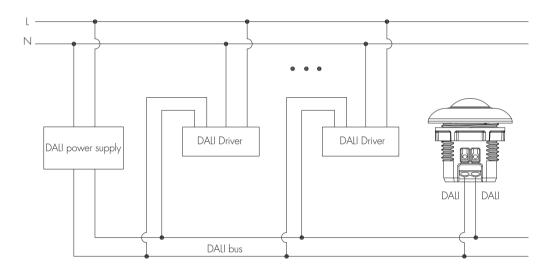


To make or release the wire from the terminal, use a screwdriver to push down the button.

1.100 metres (total) max. for 0.5mm² CSA (Ta = 50°C) 2.150 metres (total) max. for 0.75mm² CSA (Ta = 50°C)

Wiring Diagram

DALI Driver



Detection Pattern - - Diagram 1

The data below is tested under following conditions:

- Single person walking;
- Sensor not connected to any driver that may have soft-on period;
- Testing temperature Ta = 20°C;

• The testing is conducted in an open and spacious indoor field, without noticeable obstacles or influences that may affect PIR performances.



HIR60





Subject to change without notice.

Detection Pattern - - Diagram 2

The data below is tested under following conditions:

- Forklift driving at a speed of 10km/h;
- Sensor not connected to any driver that may have soft-on period;
- Testing temperature Ta = 20°C;
- The testing is conducted in an open and spacious indoor field, without noticeable obstacles or influences that may affect PIR performances.







A: Tangential movement	B: Radial movement	Mount height	Tangential Movement (A)	Radial Movement (B)
h = max.12m h = max.12m h = max.12m h = max.12m h = max.12m h = max.12m	escolor, not on escolor, not on sensitive sensitive	8m	max 201m² (Ø = 16m)	$\max 50 \mathrm{m}^2 (\varnothing = 8 \mathrm{m})$
		9m	max 227m²(Ø = 17m)	$\max 50m^2 (\varnothing = 8m)$
		10m	max 254m²(Ø = 18m)	$\max 63m^2 (\varnothing = 9m)$
		llm	$\max 314 \text{m}^2 (\emptyset = 20 \text{m})$	$\max 78 \text{m}^2 (\emptyset = 10 \text{m})$
		12m	max 314m² (Ø = 20m)	max 78m² (Ø = 10m)

Detection Pattern - - Diagram 3

The data below is tested under following conditions:

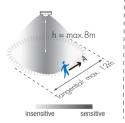
- Single person walking;
- Sensor not connected to any driver that may have soft-on period;
- Testing temperature Ta = 20°C;
- The testing is conducted in an open and spacious indoor field, without noticeable obstacles or influences that may affect PIR performances.




HIR60/R



A: Tangential movement

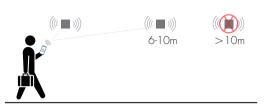




Mount height	Tangential Movement (A)	Radial Movement (B)	
3m	max 38m² (Ø = 7m)	$\max 7m^2 (\emptyset = 3m)$	
4m	max 50m² (Ø = 8m)	$\max 7m^2 (\emptyset = 3m)$	
5m	max 50m² (Ø =8m)	max 7m² (Ø =3m)	
6m	$\max 64m^2 (\varnothing = 9m)$	$\max 12m^2 (\emptyset = 4m)$	
7m	max 95m² (Ø = 11m)	$\max 12m^2(\emptyset = 4m)$	
8m	max 113m²(Ø = 12m)	$\max 12m^2 (\emptyset = 4m)$	

Placement Guide and Typical Range

Smart Phone to Device Range



The smart device with the App installed will have a typical range of 10m, but varies from device to device. During commissioning, the installer will need to be in range of the devices when searching for devices to add to the network.

Once the devices have been added to the network via the App, the devices will start communicating within the wireless mesh. This means that once the network is complete, all devices are accessible from the smart device when in a 20m range of a single point.

Additional Information / Documents

- To learn more about detailed product features/functions, please refer to www.hytronik.com/download ->knowledge ->Introduction of App Scenes and Product Functions
- 2. Regarding precautions for Bluetooth product installation and operation, please kindly refer to www.hytronik.com/download ->knowledge ->Bluetooth Products - Precautions for Product Installation and Operation
- 3. Regarding precautions for PIR Sensors installation and operation, please kindly refer to www.hytronik.com/download ->knowledge ->PIR Sensors - Precautions for Product Installation and Operation
- 4. Data sheet is subject to change without notice. Please always refer to the most recent release on www.hytronik.com/products/bluetooth technology ->Bluetooth Sensors
- 5. Regarding Hytronik standard guarantee policy, please refer to www.hytronik.com/download ->knowledge ->Hytronik Standard Guarantee Policy