IP65 Dual Sense Sensor with & Bluetooth 5.0 SIG Mesh

HIM84 (High Bay)

HF and PIR, Tri-level control & Daylight Harvest for Independent DALI/DALI2









HIM84 is a Bluetooth DALI / DALI2 high-bay Dual-senseTM (Microwave + PIR) motion sensor, with capability of up to 15m installation height. It is designed with robust IP65 structure. This product is flexible, it has 3 different installation methods and 3 different lens options and that can be choose for. With Bluetooth wireless mesh networking, it makes communication much easier without any hardwiring, which eventually adds values to luminaires and saves costs for projects. Meanwhile, simple device setup and commissioning can be done via **Knolmesh**® app.



App Features

R Quick setup mode & advanced setup mode



Tri-level control



Daylight harvest



Circadian rhythm (Human centric lighting)



🗐 Floorplan feature to simplify project planning



Web app/platform for dedicated project management



Koolmesh Pro iPad version for on-site configuration



Grouping luminaires via mesh network



R Scenes Scenes



** Detailed motion sensor settings



Dusk/Dawn photocell (Twilight function)



Schedule to run scenes based on time and date



Astro timer (sunrise and sunset)



F Staircase function (primary & secondary)



Internet-of-Things (IoT) featured



• Device firmware update over-the-air (OTA)



Device social relations check



Bulk commissioning (copy and paste settings)

Dynamic daylight harvest auto-adaptation

Power-on status (memory against power loss)

* Offline commissioning



P Different permission levels via authority management

Network sharing via QR code or keycode

Remote control via gateway support HBGW01

Interoperability with Hytronik Bluetooth product portfolio

Compatible with EnOcean BLE switches

Continuous development in progress...

Hardware Features

DALI bus power supply

I guaranteed:64 mA

I max.: 80mA

U rated: 16VDC



4 work modes:

- HF only

- PIR only

- HF + PIR

- HF / PIR



3 installation methods



3 lens options



IP65 design



High-bay (up to 15m height)

Edition: 18 Mar. 2024



5-year warranty







Fully support EnOcean self-powered switch module PTM215B (HBES01/W & HBES01/B)

Technical Data

Input Characteristics

Model No.	HIM84
Mains voltage	220~240VAC 50/60Hz
Stand-by power	<1.5W
DALI bus power supply	l guaranteed:64 mA l max.: 80mA U rated:16VDC
Warming-up	20s

Safety and EMC

EMC standard (EMC)	EN55015, EN61000-3-2/-3-3, EN61547
Safety standard (LVD)	EN60669-1, EN60669-2-1
Radio Equipment (RED)	EN300440, EN301489-1/-17/-3, EN50663, EN300328
Certification	UKCA, CE , EMC, RED, RCM

Sensor Data

Model No.	HIM84
Sensor principle	High Frequency (microwave), PIR
Operation frequency	5.8GHz +/-75MHz (HF)
Transmission power	<0.2mW (HF)
Sensor mode	4 modes: PIR, HF, PIR+HF, PIR/HF
Detection range	Max installation height: 15m (forklift)/12m (human) Max detection range: HF: \emptyset = 24m (forklift)/14m (human) PIR: \emptyset = 24m (forklift)/20m (human)
Detection angle	360°

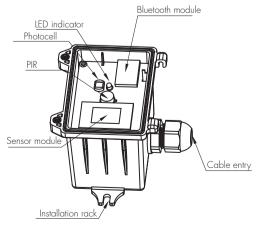
Environment

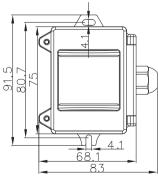
Operation temperature	Ta: -20°C ~ +50°C
IP rating	IP65

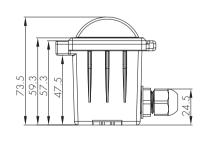
Mechanical Structures and Installations

For more details, please refer to user manual.

A. Ceiling mount (HIM84-A)

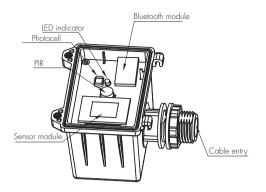


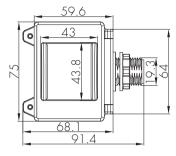


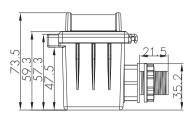


Subject to change without notice. Edition: 18 Mar. 2024 Ver. AO Page 2/5

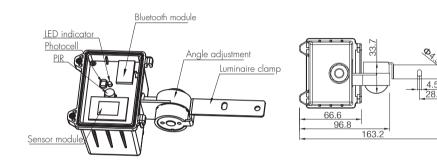
B. Screw to the Luminaire by conduit (HIM84-B)

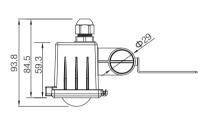






C. Attach to the shade by clamp (HIM84-C)





Note: We recommend the mounting distance between sensor to sensor should be more than 2m to prevent sensors from false-triggering.

Dual Sense Introduction

It's commonly known Microwave and Infrared are main detecting technologies in lighting controls. Both have the advantage and disadvantage for industrial applications.

Advantage

- * sensitive to minor motion.
- * sensitive to radial movement.
- * can be reflected by objects hence covering big detection area
- * resilient to heat source, smoke and and air conditioner.

Disadvantage

- * penetrates walls, picks up motions outside of the office area;
- * back wave detection, false trigger by motions at the back.
- * can be false triggered by ventilation fans, water pipe, elevators etc. in industrial application.

Advantage

- * no penetration, confined detection area.
- * sensitive to tangential movement.
- * resilient to motion object which has no heat radiation.

Disadvantage

* can be false triggered by air conditioner, smoke and other heat sources.

The remedy is to create Dual Sense by combining both technologies to make use of the advantage and bypass the disadvantage.

Subject to change without notice.

Edition: 18 Mar. 2024

Ver. AO

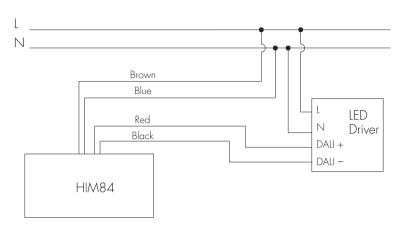
Page 3/5



4 optional detection modes selectable:

- * HF: Microwave only
- * PIR: PIR mode only
- * HF+PIR: both PIR and microwave mode, to decrease the detection capability and detection area. Only when both detections are activated, the motion is considered valid. This is to prevent the sensor from false trigger by heat source, air conditioner, ventilation fans, water pipe and elevators etc...
- * HF/PIR: either PIR or microwave mode, to increase the detection capability and detection area;

Wiring Diagram

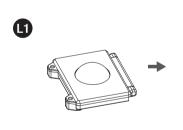


- 1. 200 metres (total) max. for 1mm² CSA (Ta = 50° C)
- 2. 300 metres (total) max. for 1.5mm² CSA (Ta = 50° C)

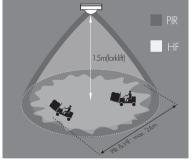
Detection Pattern

End user can choose the suitable PIR lens in real application to fulfill various requirements. Three options are offered for selection: (only 1 lens is in the package, selected lens type should be specified on purchase order!)

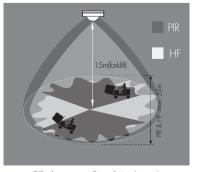
Detection pattern for forklift



L2

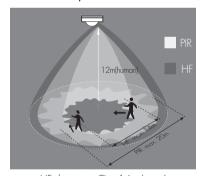






PIR detection: $\emptyset = 24m$ (max.) HF detection: $\emptyset = 24$ m (max.)

Detection pattern for human

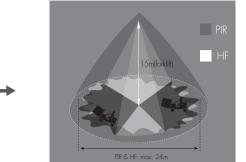


HF detection: $\emptyset = 14m \text{ (max.)}$ PIR detection: $\emptyset = 20m \text{ (max.)}$



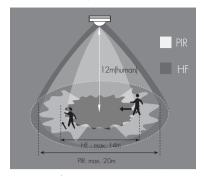
HF detection: $\emptyset = 14m \text{ (max.)}$ PIR detection: $\emptyset = 20$ m (max.)

Detection pattern for forklift



PIR detection: $\emptyset = 24$ m (max.) HF detection: $\emptyset = 24$ m (max.)

Detection pattern for human

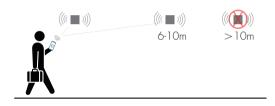


HF detection: $\emptyset = 14$ m (max.) PIR detection: $\emptyset = 20$ m (max.)

Placement Guide and Typical Range

L3

Smart Phone to Device Range



The smart device with the App installed will have a typical range of 10m, but varies from device to device. During commissioning, the installer will need to be in range of the devices when searching for devices to add to the network.

Once the devices have been added to the network via the App, the devices will start communicating within the wireless mesh. This means that once the network is complete, all devices are accessible from the smart device when in a 20m range of a single point.

Additional Information / Documents

- To learn more about detailed product features/functions, please refer to www.hytronik.com/download ->knowledge ->Introduction of App Scenes and Product Functions
- 2. Regarding precautions for Bluetooth product installation and operation, please kindly refer to www.hytronik.com/download ->knowledge ->Bluetooth Products Precautions for Product Installation and Operation
- 3. Regarding precautions for microwave sensor installation and operation, please kindly refer to www.hytronik.com/download ->knowledge ->Microwave Sensors Precautions for Product Installation and Operation
- 4. Regarding precautions for PIR sensor installation and operation, please kindly refer to www.hytronik.com/download ->knowledge ->PIR Sensors Precautions for Product Installation and Operation
- 5. Data sheet is subject to change without notice. Please always refer to the most recent release on www.hytronik.com/products/bluetooth technology ->Bluetooth Sensors
- 6. Regarding Hytronik standard guarantee policy, please refer to www.hytronik.com/download->knowledge ->Hytronik Standard Guarantee Policy

Subject to change without notice. Edition: 18 Mar. 2024 Ver. AO Page 5/5